## TI Technology Guide for West Nile killing more people

#### **TI-83 Plus and TI-84 Plus Families**

Home screen calculations


On the home screen of the graphing calculator, calculate the percent change in the number of West Nile cases in the United States from 2002-2003

1. When you turn on your calculator you may have something on the screen as shown at the right.

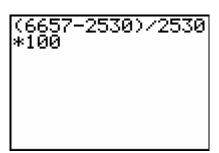
To clear this from the screen, press CLEAR and you should now see a blank screen with a flashing cursor. The home screen is where you enter problems and see results.

Ans*25	8075.00
258+65	8075.00 201875
Ans*25	323
	8075

2. To remove the previous work from the home screen and have a blank screen press CLEAR each time you begin a new calculation. Press 2nd [QUIT] to leave a menu and return to the home screen.



3. To calculate the percent change of West Nile cases from 2002-2003 on the home screen press (6657 -2530 ) ÷ 2530 × 100 ENTER.



### TI Technology Guide for West Nile killing more people

#### **TI-83 Plus and TI-84 Plus Families**

4. The mode settings determine how entries are interpreted and how answers are displayed. To change the mode setting for decimals so the answer will display 0 decimal places. Press

MODE | | | ENTER | 2nd | QUIT |



NORMAL SCI ENG
FLOAT (123456789
RADIAN DEGREE
FUNC PAR POL SEQ
CONNECTED DOT
SEQUENTIAL SIMUL
REAL a+bi re^0i
FULL HORIZ G-T
SETCLOCK(024474019889A)

5.To recall the last expression press [2nd][ENTRY]

6.Press ENTER to calculate the value now that the mode has been changed. **Remember** that the number of decimal places has been changed to 0 and the calculator will remain at that setting until changed. You may have to change the decimal place mode setting to reflect how you want the numbers in the problem to be displayed.

```
(6657-2530)/2530
*100
163.1225296
(6657-2530)/2530
*100
163
```

# TI Technology Guide for West Nile killing more people

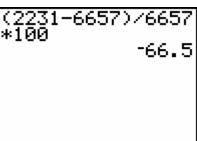
### **TI-83 Plus and TI-84 Plus Families**

By what percent did the number of West Nile cases decrease from 2003 to 2004.

7. Change the decimal mode setting to 1.



8. Calculate the percentage decrease.



9. The remaining questions in the activity can be answered using the same procedure as described in steps 1-8.