

Transcription and Translation Student Activity

Name	
Class	

Open the TI-Nspire document Transcription_Translation.tns.

DNA is the blueprint of life, but how does a long piece of DNA control the activity of a cell? DNA is **transcribed** into RNA, which can be **translated** into the proteins that drive the activity in a cell.

This is the Central Dogma of biology:


DNA → RNA → Protein

In this lesson, you will explore transcription and translation.

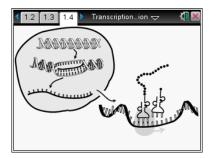
Part 1: The Central Dogma

Move to pages 1.3-1.4.

 Read the information about the Central Dogma on page 1.3, and then move to page 1.4 to explore the different parts of the Central Dogma. When the small magnifying glass icon appears, click the image and an information box will appear. Click to close the box. If needed at any time during the simulation, you can press



Press ctrl ▶ and ctrl ◀ to navigate through the lesson.



Move to pages 1.5–1.7. Answer questions 1-3 here and/or in the .tns file.

- Q1. Where does transcription happen?
 - A. Nucleus
 - B. Cytoplasm
 - C. Mitochondria
 - D. Cell Membrane
- Q2. Which statement is correct?
 - A. DNA is translated into protein.
 - B. RNA is translated in protein.
 - C. DNA is translated in RNA.
 - D. Protein is translated in RNA.
- Q3. Which enzyme(s) is(are) used in transcription and translation? (Select all that apply.)
 - A. DNA
 - B. Polymerase
 - C. Phosphatase
 - D. Ribosome

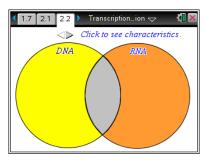


Transcription and Translation Student Activity

Name _____

Part 2: DNA and RNA- Two Nucleic Acids Move to pages 2.1–2.2.

Read the information about DNA and RNA on page 2.1. Then
move to page 2.2 to explore characteristics of DNA and RNA.
Click the right arrow of the clicker to view the similarities and
differences.



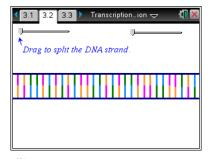
Move to pages 2.3–2.4. Answer questions 4-5 here and/or in the .tns file.

Q4. State one difference between DNA and RNA.

Q5. What do RNA and DNA have in common?

Part 3: Transcription Move to pages 3.1–3.3.

 Read the information about the process of transcription on pages 3.1 and 3.2. Then move to page 3.3 to simulate transcription of a DNA strand. Follow the directions on the screen, grabbing the indicated slider.



Move to pages 3.4–3.5. Answer questions 6-7 here and/or in the .tns file.

Q6. What is the product of transcription?

- A. Polymerase
- B. Protein
- C. New DNA
- D. New RNA

Q7. What is one purpose of transcription?



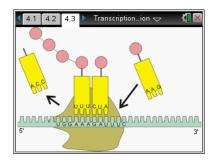
Transcription and Translation Student Activity

Name _____

Part 4: Translation

Move to pages 4.1–4.3.

4. Read the information about **translation** on pages 4.1 and 4.2. Then move to page 4.3 to explore the sequential components of translation. When the small magnifying glass icon appears, click the image and an information box will appear. Click to close the box. If needed at any time during the simulation, you can press menul to view the directions again.



Move to pages 4.4–4.7. Answer questions 8-11 here and/or in the .tns file.

- Q8. Which type(s) of RNA is/are essential for translation? (Select all that apply.)
 - A. rRNA
 - B. tRNA
 - C. mRNA
 - D. DNA
- Q9. What does the ribosome do? (Select all that apply.)
 - A. Translate mRNA
 - B. Transcribe mRNA from DNA
 - C. Match tRNA anti-codons to mRNA codons
 - D. Match amino acids in proteins to mRNA codons
- Q10. What is the product of translation?
- Q11. Based on what you know about the Central Dogma, which molecule will be affected by a mutation in DNA?

Part 5: Translation Game Move to pages 5.1–5.2.

5. Read the additional information about the process of translation on page 5.1. Then move to page 5.2 to play the translation game. Click the up and down arrows to choose a tRNA to match the mRNA codon in the ribosome. Then drag the tRNA to the ribosome. Click the Reset button to go back to the beginning of the game.

